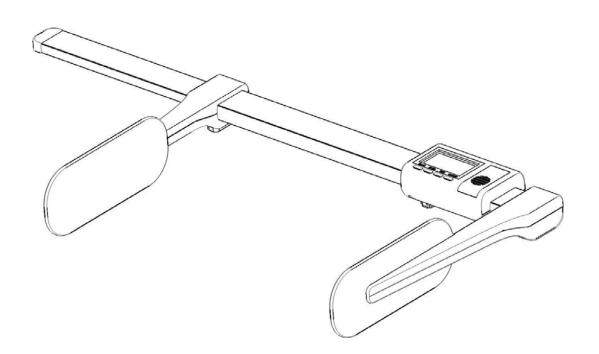
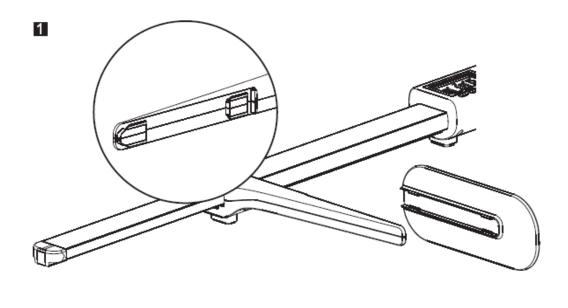
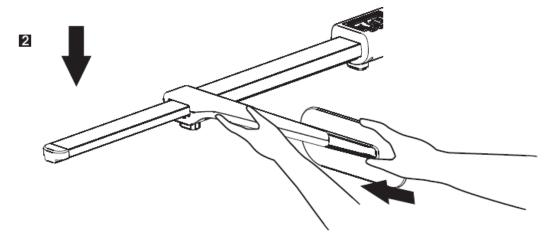


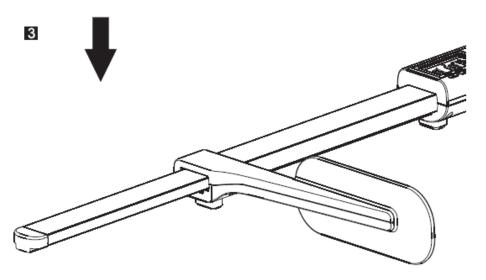
DLM

Digital Length Measuring Device

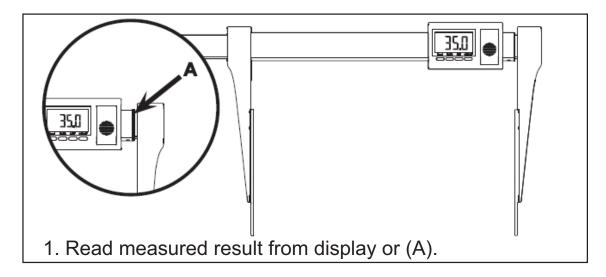


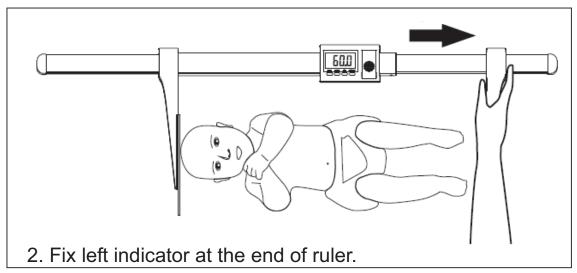


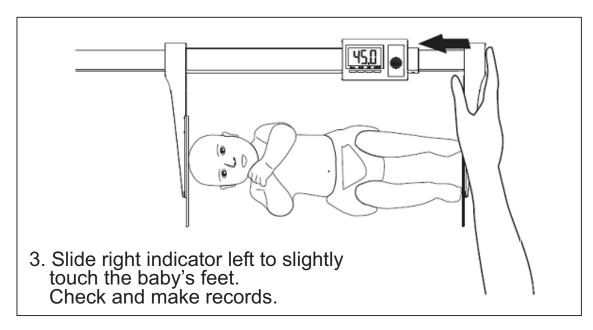




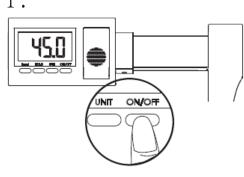
HOW TO MEASURE YOUR BABY

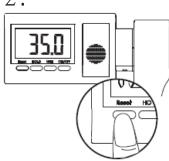






* To Calibrate The Height Measurement





ON/OFF UNIT HOLD

■ON/OFF

- 1. Press this key to power up the height rod;
- the display will show current height

 2. Press the ON/OFF key to switch off the height rod.

UNIT

1. Press this key to select height unit (cm and ft/ inch and inch).

HOLD

- 1. Press to hold the reading of height of baby when right plate slighty touches baby's feet.
- 2. Press again to release the reading.

Reset

1. Reset function: slide down indicator to end and press Reset kg to zero the system.


Measurement range: 35-80cm / 13 $\frac{3}{4}$ ~ 31 $\frac{1}{2}$ inch

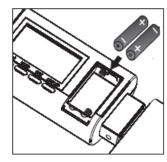
Graduations: 1mm. $\frac{1}{16}$ inch

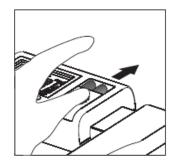
Dimensions (W x H x L): 29 x 7 x 62 cm

Weight: 700g

Temperature range: +10°C up to +40°C







^{*}Batteries installation: 1.5V AAA x 2